

SPRING 2023-2024 ACADEMIC PERFORMANCE REPORT

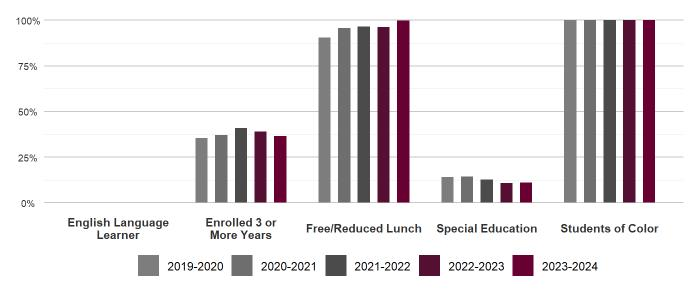
Jalen Rose Leadership Academy



March 2025: State Assessment Update

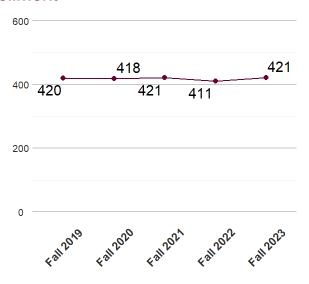
SPRING 2023-2024 ACADEMIC PERFORMANCE REPORT

Overview



	2019-20	2020-21	2021-22	2022-23	2023-24
English Language Learner	0.0%	0.0%	0.0%	0.0%	0.0%
Special Education	14.0%	14.4%	12.6%	10.7%	11.2%
Free/Reduced Lunch	90.5%	95.7%	96.7%	96.4%	99.8%
Students of Color	100.0%	100.0%	100.0%	100.0%	100.0%
Enrolled 3 or More Years	35.5%	37.1%	40.9%	39.1%	36.7%

Enrollment



Where Students Come From

Students
417
2
1

SPRING 2023-2024 ACADEMIC PERFORMANCE REPORT

Scholastic Aptitude Test (SAT)

The state of Michigan requires that each student take the Scholastic Aptitude Test (SAT) in 11th grade. For Academies that serve high school students, the Charter Contract contains goals related to SAT performance. The primary goal associated with the SAT is that the percentage of students who meet the College and Career Readiness Benchmarks (CCR) in Reading & Writing, and in Mathematics meets or exceeds the statewide percentage of students who meet those same benchmarks. If an Academy does not meet the primary target, they can demonstrate progress toward meeting the target by exhibiting a positive trend, over time. The Center also compares each Academy's performance to traditional districts where students would otherwise attend if not enrolled at the Academy. The Center uses a weighted average to calculate the performance of a "composite district" representing all districts where students at the Academy would otherwise attend. This "district" is called the Composite Resident District (CRD).

Achievement

SAT (grade 11) in Reading & Writing and Mathematics help us measure whether students are 'on-track' towards college readiness. The percentage of students meeting or surpassing grade level college readiness benchmarks on the SAT gives us a sense of how the school is performing towards this goal.

2023-2024 - Percent of Students at the Academy Who Meet SAT College and Career Readiness (CCR) Benchmarks

Mathematics * ≤ 5

Change

Reading & Writing 22%

Change NA

Due to changes in the mode of test administration for PSAT/SAT, year-over-year comparisons between 2022-2023 and 2023-2024 are not reliable. Please see the Guidance Document for more information.

Comparative Achievement (CRD) - SAT

The percentage of students meeting or surpassing grade level on-track benchmarks is compared to the school's CRD percentage. This illustrates to us how the school is performing in preparing students for college and career readiness compared to the schools where students would attend based on residency. The metric presented displays the difference between the percentage of the Academy's students that meet the benchmark and the percentage of the CRD's students that meet the benchmark.

2023-2024 - Percent of Students at the Academy Who Meet SAT College and Career Readiness (CCR) Benchmarks vs. CRD

Mathematics
-10

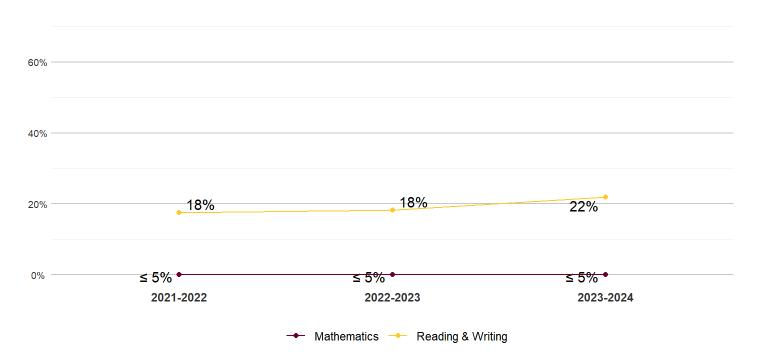
Reading & Writing
-11

^{*} Family Education Rights and Privacy Act (FERPA). Federal law that prohibits student-identifiable education data from being publicly disseminated. A group of 5% or fewer students may be considered to contain student-identifiable data.

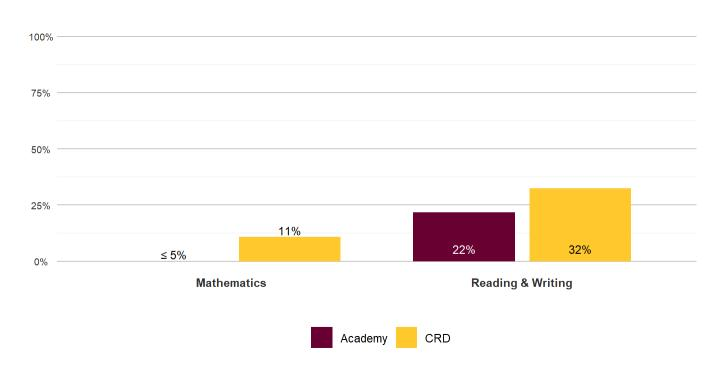
SPRING 2023-2024 ACADEMIC PERFORMANCE REPORT

SAT Benchmark Performance

Percent of Students meeting the College and Career Readiness (CCR) Benchmark



2023-2024 Percent of Students at the Academy Who Meet SAT College and Career Readiness (CCR) Benchmarks vs. CRD



SPRING 2023-2024 ACADEMIC PERFORMANCE REPORT

Comparative Graduation Rate

An additional measure of Post-Secondary Readiness outlined in the Charter Contract is the Comparative Graduation Rate. The requirement is that the 4-year graduation rate for students at the academy will meet or surpass the school's Composite Resident District's (CRD) 4-year graduation rate.

2023-2024 - Academy 4-year Graduation Rate vs. the CRD 4-year Graduation Rate

Academy 95%

78%



THE GOVERNOR JOHN ENGLER CENTER FOR CHARTER SCHOOLS CENTRAL MICHIGAN UNIVERSITY | MOUNT PLEASANT, MI 48859 (989) 774-2100 | www.TheCenterForCharters.org