

Fall 2022-23 ACADEMIC PERFORMANCE REPORT

CMU Portfolio

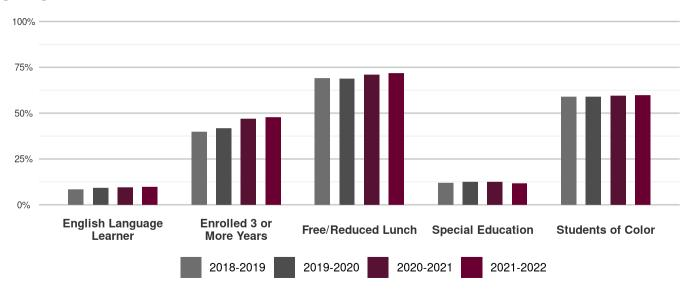


November 2022

CMU Portfolio

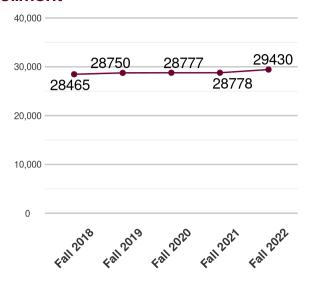
Fall 2022-23 ACADEMIC PERFORMANCE REPORT

Overview



	2018-19	2019-20	2020-21	2021-22
English Language Learner	8.5%	9.4%	9.6%	9.8%
Special Education	11.9%	12.5%	12.5%	11.7%
Free/Reduced Lunch	69.0%	68.9%	70.9%	71.8%
Students of Color	58.9%	59.1%	59.6%	59.9%
Enrolled 3 or More Years	39.9%	41.7%	47.1%	47.7%

Enrollment



Where Students Come From

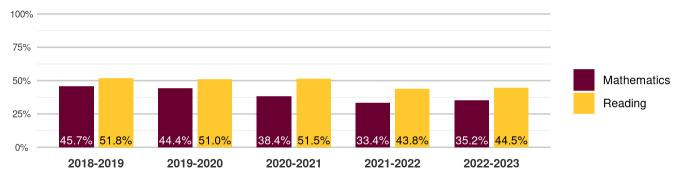
Assigned District	Students	
Detroit Public Schools Community District	7124	
Flint, School District of the City of	2081	
Taylor School District	1391	
Grand Rapids Public Schools	820	
Benton Harbor Area Schools	782	
Plymouth-Canton Community Schools	710	
Lansing Public School District	709	
Romulus Community Schools	643	
Coldwater Community Schools	559	
Other	14611	

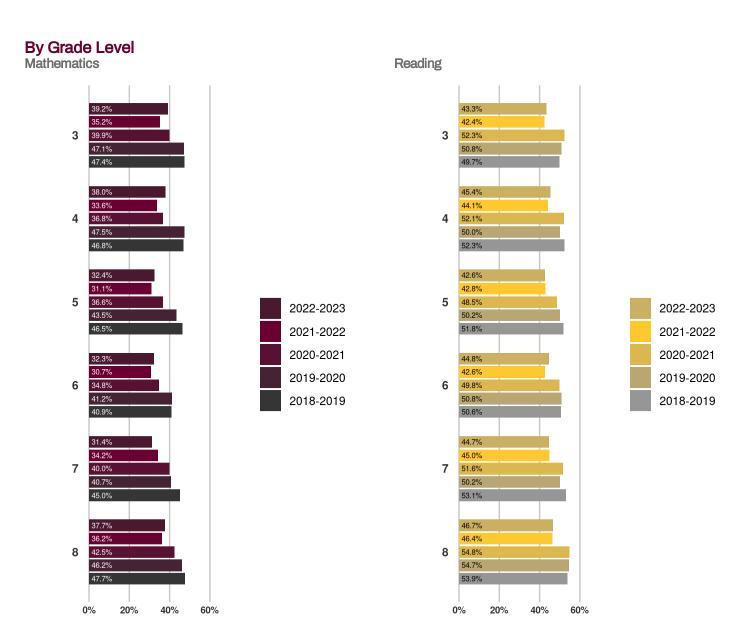
CMU Portfolio

Fall 2022-23 ACADEMIC PERFORMANCE REPORT

Percent Meeting NWEA MAP Fall Achievement National Norms All Students Grades 3 - 8

School-Wide by Year

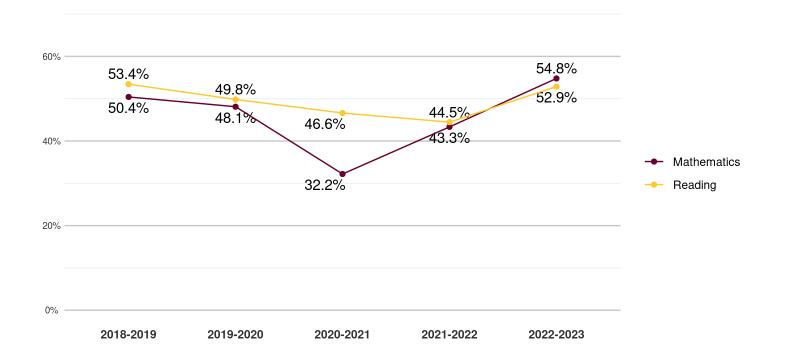




NWEA MAP Fall-to-Fall Growth

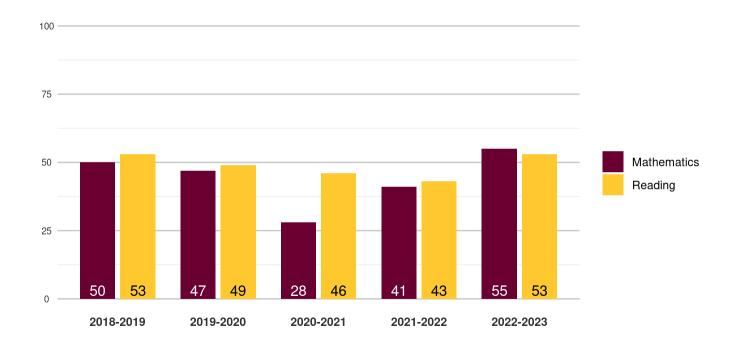
Percent of Students with a Fall-to-Fall Growth Percentile of 50 or Greater

All Students Grades 3 - 8



Fall-to-Fall Median Growth Percentile

All Students Grades 3 - 8

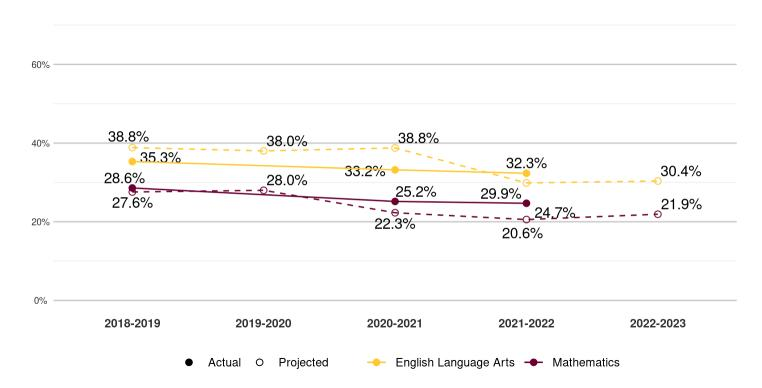


CMU Portfolio

Fall 2022-23 ACADEMIC PERFORMANCE REPORT

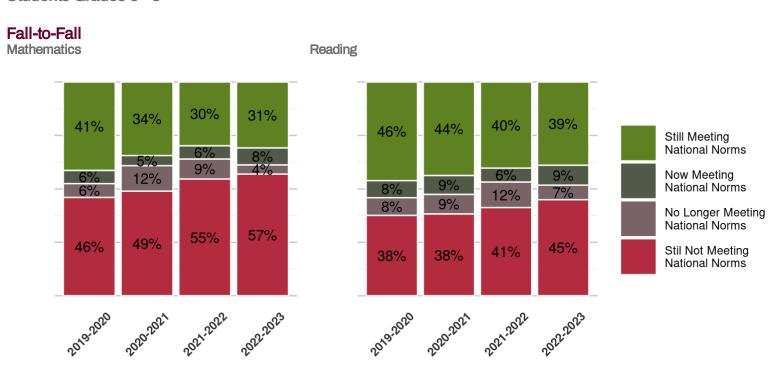
M-STEP Projections Using Fall NWEA Achievement

Percent of students Advanced or Proficient on M-STEP Mathematics and English Language Arts
All Students Grades 3 - 7



NWEA MAP Change in Achievement Status

Students Grades 3 - 8





THE GOVERNOR JOHN ENGLER CENTER FOR CHARTER SCHOOLS CENTRAL MICHIGAN UNIVERSITY | MOUNT PLEASANT, MI 48859 (989) 774-2100 | www.TheCenterForCharters.org